How can EBSCO help in the collection of resource usage data for CAUL?

Arno Roosink


Sales Director, EBSCO Australia and New Zealand

EBSCO can help by:

combining our unique position as a serials and books vendor with strong publisher relationships

with

Integrated systems and processes that minimize time and effort in data collection







The current state of usage statistics gathering in many libraries

Source:

ARL SPEC Survey 2016 SPEC Kit 352: Collection Assessment (September 2016)

Collecting data:

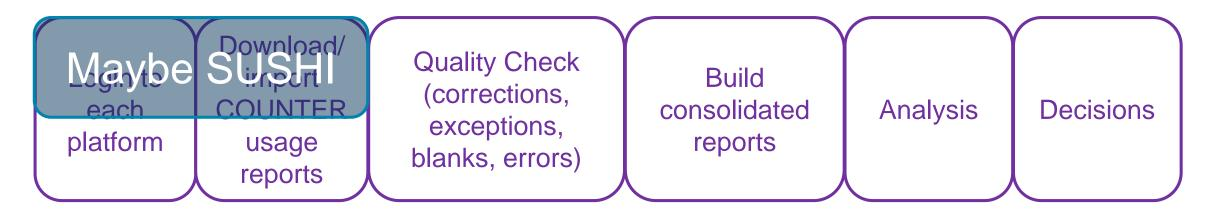
"... from fewer than 50 hours to more than 2000 hours per year"

Analysing data: "... from 20 to 200 hours"

Staffing collection assessment:

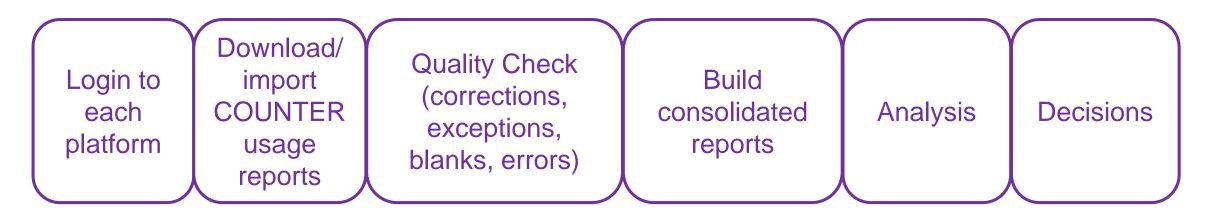
"... these libraries devote an average of 2.4 FTE to collection assessment"

O Workflow for librarian

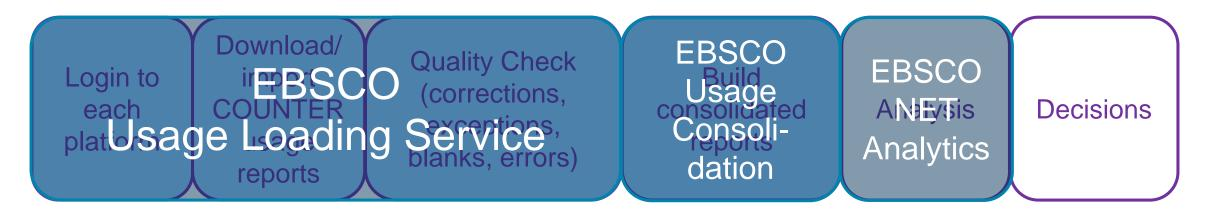


Ē

O Workflow for librarian




Overage Workflow for librarian with EBSCO



EBSCO Usage Consolidation Collect, consolidate, and report on the COUNTER usage of your e-resources

EBSCO Usage Loading Service Spend less time loading usage data and more time on collection insights


EBSCONET Analytics Evaluate your collection and make purchase and renewal decisions



EBSCO Usage Consolidation

Eliminate the need to archive and continually process dozens if not hundreds of spreadsheets.

Consolidated reporting allows a library to view usage for a title from all platforms in one report.



EBSCO Usage Consolidation


COUNTER Release 3 & 4 compliant, on track to achieve COUNTER 5 compliance

Load data from virtually any content provider offering usage reports that are compliant with or similar to COUNTER.

Create detailed reports on usage of titles and databases

Consortia support: automated management unique consortium packages


Export to other systems for additional analysis (eg. Tableau, LMS, MS Power BI)



EBSCO Usage Consolidation Collect, consolidate, and report on the COUNTER usage of your e-resources


EBSCO Usage Loading Service Spend less time loading usage data and more time on collection insights

EBSCONET Analytics Evaluate your collection and make purchase and renewal decisions



EBSCO Usage Loading Service

- ✓ Setup platform details within your account
- ✓ Setup SUSHI where applicable (time saver!)
- ✓ Retrieve COUNTER reports from providers
- ✓ Manipulating reports (data cleanup)
- ✓ Load reports into EBSCO Usage Consolidation
- ✓ Load historical usage data (up to 2 years)
- ✓ Match and consolidate your titles (data cleanup)
- Troubleshoot with content providers



EBSCO Usage Loading Service


Your choice of frequency:

Monthly (12)

Quarterly (4)

Bi-annual (2) or Tri-annual (3)


How often do you need reporting?





EBSCO Usage Loading Service


- Supports nearly 400 publisher
 platforms
- ✓ Incl 194 non-SUSHI compliant platforms
- ✓ Global customer base, incl 10 CAUL institutions



EBSCO Usage Consolidation Collect, consolidate, and report on the COUNTER usage of your e-resources

EBSCO Usage Loading Service Spend less time loading usage data and more time on collection insights


EBSCONET Analytics Evaluate your collection and make purchase and renewal decisions



EBSCONET Analytics

If you order your e-journals and e-packages through EBSCO, you have instant access in EBSCONET to analytics at the point of need.










EBSCONET Subscription Management

Integration in Action



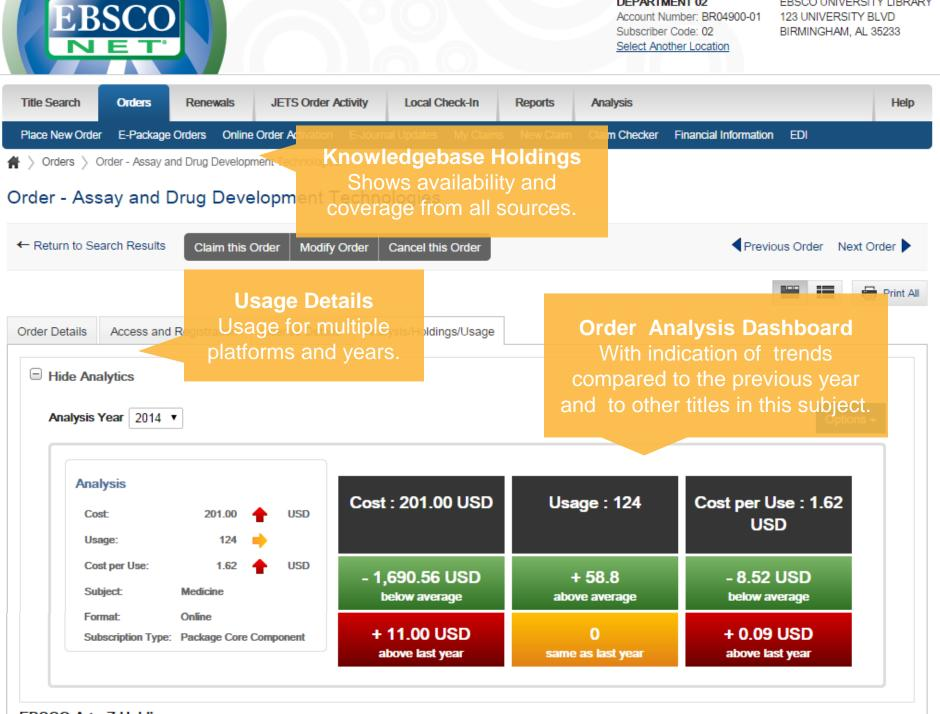
eBooks ERM	M Essentials	Usage Co	nsolidation	A-to-Z					Logge	d In As Web	Demo 🚺	My Account -	Sign Out
E	BSCC				Ó				Accoun Subscri	TMENT 02 t Number: BR(ber Code: 02 Another Location		EBSCO UNIVERSIT 123 UNIVERSITY B BIRMINGHAM, AL 3	LVD
Title Search	Orders	Renev	vals JE	TS Order Acti	vity	Local Chec	k-In I	Reports	Analysis				Help
Place New O)rder E-Packag	e Orders	Online Order	Activation [E-Journa	I Updates N	ly Claims	New Claim	Claim Checke	er Financial	Information	n EDI	
A > Orders													
Orders													
Quick Searc	h Advanced	Search											
Search All			•	Current Su	ubscripti	ons V	6		Online Ti	tios			
For Pu			•	Mary Ann L		0115			ch to this loca				
	tle Name		•										
				Search	Clear								
Available Fie	elds -		ł	Records per	page 1	00 🔹 🖣	🖣 🖣 Page	1 ▼ of 1	▶ ▶▶ (61 F	Results)	Aicrosoft E	Excel 🔻	Export
	Title Name	9		Start Date	\$	Total Cost	Usage \$	Cost	Order Status	Order • Number	¢	Publisher	÷
All			¥	All	•	All 🔻			All 🔻	All	▼ AI	II	•
Advances in W	Vound Care		0	01/01/2014		695.00	0 30	23.17	Active	<u>E1543460</u>	МА	RY ANN LIEBERT IN	с
AIDS Patient C	Care and STDs		0	01/01/2014		353.00	0 8	2 4.30	Active	<u>D0007287</u>	МА	RY ANN LIEBERT IN	c
4100.0										D0007000			

Orders

Quick Search Advanced Search			7				
Search All Accounts	▼ Current Subscriptions ▼	All Orders Online Titles					
For Publisher	 Mary Ann Liebert 	Limit search to this location					
And Title Name	T]					
	Search Clear						
Available Fields -	Records per page 100 🔹	Page 1 • of 1 > >> (61 Results)	Microsoft Excel Export				
Title Name	Start Date Total Cost Us		rder Publisher mber _{\$}				
		(USD)					
Immediate visibility of		All 🔻 All	▼ All				
dvance cost-per-use and hole		30 23.17 Active E1543	MARY ANN LIEBERT INC				
IDS Ratient Care and information	01/01/2014 353.00	82 4.30 Active D0007	7287 MARY ANN LIEBERT INC				
IDS Research and Human Retroviruses	Assay and Drug Developm	ment Technologies ×	288 MARY ANN LIEBERT INC				
Iternative & Complementary Therapies	Usage for 2014 EBSCO A-	-to-Z Holdings	289 MARY ANN LIEBERT INC				
ntioxidants & Redox Signaling	EBSCO A-to-Z Holdings	3	290 MARY ANN LIEBERT INC				
ssay and Drug Development Technologies	Assay and Drug Developmen	nt Technologies	291 MARY ANN LIEBERT INC				
strobiology	Academic OneFile 2007 - 201 Academic Search Research & (Embargo: 1 year)	Development 0010 to present	292 MARY ANN LIEBERT INC				
ariatric Surgical Practice and Patient Care	Educator's Reference Comple	Educator's Reference Complete 2007 - 2011 153 N Gale Nursing Resource Center 2007 - 2011 153 N LiebertOnline Journals 1/1/2003 - to present 294 N MEDLINE Complete 2012 to present (Embargo: 1 year) 294 N					
opreservation and Biobanking	LiebertOnline Journals 1/1/200						

Orders


luers								
Quick Sea	arch Advanced Search							
Search	All Accounts	▼ Current Subso	Current Subscriptions •			Online T	ïtles	
For Publisher 🔻		Mary Ann Liebe	Mary Ann Liebert		Limit search to this location			
And	Title Name	•						
		Search	Usage ar				C	
			available			et grid		
		_		and ex				
Available I	Fields 🕶	Records per pag	e 100 •	Page	1 ▼ of 1 🖡	· PP (61	Results) Micr	rosoft Excel Export
	Title Name	Start Date	Total Cost	Usage	Cost	Order	Order	Publisher
		•	÷ ÷	÷	Per _{\$} Use (USD)	Status	Number	\$
A.II.		T All T			(03D)	AU -		
All		▼ All ▼				All 🔻	All	All
dvances in	Wound Care	01/01/2014	695.00	30	23.17	Active	E1543460	MARY ANN LIEBERT INC
IDS Patien	t Care and STDs	01/01/2014	353.00	82	4.30	Active	D0007287	MARY ANN LIEBERT INC
DS Resea	arch and Human Retroviruses	01/01/2014	2,446.00	166	14.73	Active	D0007288	MARY ANN LIEBERT INC
ternative 8	Complementary Therapies	01/01/2014	130.00	36	3.61	Active	D0007289	MARY ANN LIEBERT INC
ntioxidants	& Redox Signaling	01/01/2014	2,482.00	1,729	1.44	Active	D0007290	MARY ANN LIEBERT INC
ssay and D	Drug Development Technologies	01/01/2014	201.00	124	1.62	Active	D0007291	MARY ANN LIEBERT INC
strobiology	1	01/01/2014	83.00	37	2.24	Active	D0007292	MARY ANN LIEBERT INC
ariatric Sur	rgical Practice and Patient Care	01/01/2014	54.00	8	6.75	Active	<u>E4831153</u>	MARY ANN LIEBERT INC
opreservat	tion and Biobanking	01/01/2014	63.00	32	1.97	Active	D0007294	MARY ANN LIEBERT INC
	and Distanceious	• ••••••••	405.00		5.04		D0007005	



FBSCO A-to-7 Holdings

Summary

- ✓ Collect your resource usage data from 400 (!) active vendor platforms
- Consolidate your resource usage data including UC as SUSHI target (e.g. JUSP COUNTER reports)
- Build consolidated COUNTER reports across all eresources in EBSCO Usage Consolidation
- Analyse/export your resource usage data in preferred system: EBSCONET Analytics or 3rd party systems, e.g. LMS or Microsoft's Power BI.




Pricing

 Annual fee based on size of the institution and frequency of usage loading for Usage Consolidation this fee includes loading for 5 platforms


+

 Annual fee per additional platform you choose to include for usage loading by EBSCO (again based on frequency of loading)



Roadmap

- ✓ Full support for COUNTER R5 by end 2018
- Cost-per-use analysis in UC for collection development – add cost for non-EBSCO resources (early 2019)
- ✓ Enhanced support for consortium management (2019)
- Fully fletched analytics module spanning into student and faculty success metrics - learning analytics (2019)



Thank you

Feel free to reach out with further questions!



0418 552656

